# DOOSAN DAEWOO Marine Diesel Engine

Daewoo Heavy Industries has made a fresh start as **Doosan Infracore**.

# V158TI

- Compact Design
- Excellent Performance
- Super Low Fuel Consumption
- Easy Maintenance

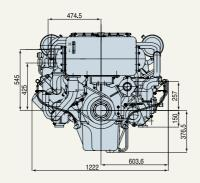


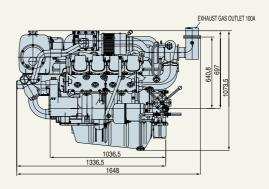
- Continuous Rating (BHP)
  . 500kW (680PS)
- Displacement
  - · 14,618cc
- Dimension (L×W×H)
  - · 1,337×1,222×1,074mm
  - · Without Reduction Gear

DOOSAN

Infracore

### iciencial enium



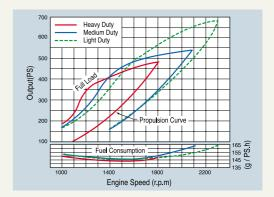


# Main Spesification

Model		Units	V158TI (D2848LB)		
			V158TIH	V158TIM	V158TIL
Engine type			4cycle, V type, direct-injection, water cooled, with wet turbo charger & inter-cooler		
Rating output (B.H.P)		kW(PS)/rpm	353(480)/1,800	397(540)/2,100	500(680)/2,300
Displacement		СС	14,618		
Cylinder number - bore ( ∮ )×stroke		mm	8 - ∮ 128×142		
Valve clearance at cold	In / Ex	mm	0.25 / 0.35		
Low idling rpm		rpm	750 ± 25		
No load max. rpm		rpm	below 2,070	below 2,415	below 2,645
Compression ratio			15:1 14.6:1		
Firing order			1 - 5 -7 - 2 - 6 - 3 - 4 -8		
Governor type of injection pump			Mechanical variable speed (R.Q.V)		
Fuel inj. nozzle opening pressure		kg / cm²	286		
Starting system			Electric Starting by starter motor		
Starter motor capacity		V - kW	24 - 6.6		
Alternator capacity		V - A	24 - 50		
Battery		V - Ah	24 - 200		
Cooling system			Indirect sea water cooling with heat exchanger		
Cooling water capacity	Max. / Min.	lit	89 / 78		
Fresh water pump type			Centrifugal type, driven by V-belt		
Sea water pump type			Bronze impeller type driven by gear		
Lubricating oil (Engine)	Pan capacity	lit	Max: 31, Min: 25 (Engine total: 35)		
	Pressure	kg / cm²	Full: 3.5, Idle: 1.2		
Marine gear	Gear ratio		1.97, 2.53, 3.04, 3.42, 3.85, 4.04, 4.48		
Direction of revolution	Crankshaft		Counter clockwise viewed from stern side		
	Propeller		Clockwise viewed from stern side		
Engine Size	Without M/G	mm	1,337×1,222×1,074		
$(L \times W \times H)$	With M/G	mm	1,872×1,222×1,111		
Engine dry weight	Without M/G	kg	1,300		
	With M/G	kg	1,710		

## eving erunuarely

Heavy duty
 Medium duty
 Light duty
 397kW(540PS)@2,100rpm
 500kW(680PS)@2,300rpm



### Marine rating to ISO 3046

# (1) Heavy Duty

- $\cdot$  Operation hours : unlimited per year, unlimited per day
- · Average load application : up to 85%
- · Percentages of time at full load : up to 50%
- \* Application : Fishing trawler, Tug boat, Pushing vessel, Cargo boat, Freighter, Ferry

### (2) Medium Duty

- · Operation hours : up to 2,000hr per year, up to 10hrs per day
- · Average load application : up to 70%
- · Percentages of time at full load : up to 30%
- \* Application : Fishing trawler, Pilot boat, Escort boat, Passenger boat, Freighter, Ferry, Cruising vessel

### (3) Light Duty

- · Operation hours : up to 1,000hr per year, up to 5hrs per day
- · Average load application : up to 50%
- · Percentages of time at full load : up to 20%
- \* Application : Fishing trawler, Pilot boat, Escort boat, Passenger boat, Freighter, Ferry, Cruising vessel

V158TI(July/05)



Web site

### Infracore

Seoul Office : Overseas Marketing & Sales Engine & Material BG

Doosan Infracore Co., Ltd.

22nd Floor, Doosan Tower, 18-12, Euljiro 6-ga,

Jung-gu, Seoul, Korea. Tel: +82-2-3398-8534 Fax: +82-2-3398-8509 : http://iv.doosaninfracore.com AUTHORIZED DEALER

\* Specifications are subject to change without prior notice.